

PMC-518D RTU **Remote Terminal Unit**





The PMC-518D RTU is an intelligent remote terminal unit, featuring quality construction, DIN rail mount and a large, easy to read LCD display. It comes standard with 18 self-excited Digital Inputs for status monitoring or utility pulse counting and optionally provides 6 or 8 Digital Outputs for remote control applications and two Analog Inputs for interfacing with external transducers. Further, the SOE Log records all setup changes, DI status changes and DO operations in 1ms resolution. With the standard RS-485 port and Modbus RTU protocol support, the PMC-518D becomes a vital component in any building, factory, substation or utility automation

Applications

- Status monitoring
- Remote control
- Utility pulse counting for WAGES applications
- Substation, building, factory and utility automation

Features Summary

Ease of use

- Large, backlit, easy to read LCD display
- Simple, password-protected setup via front panel or free PMC Setup
- Easy installation with DIN rail mounting, no tools required

SOE Log

- 128 events time-stamped to ±1ms resolution
- Setup changes and I/O operations

Digital Inputs

- 18 channels for external status monitoring or utility pulse counting with programmable scales for collecting WAGES information
- Volts free dry contact, 24VDC internally wetted
- 1000Hz sampling

Digital Outputs (Optional)

- 6 or 8 channels for remote control applications
- Form A mechanical relays

Analog Inputs (Optional)

- 0-20 / 4-20mA DC input
- Interface with external transducer signals
- Programmable zero and full scales

Communications

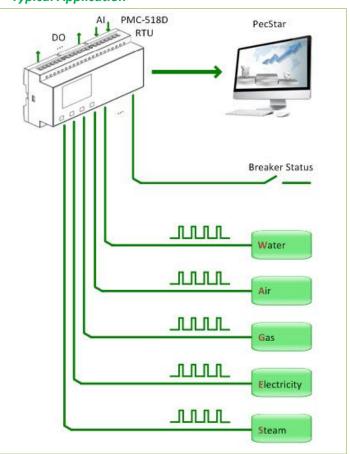
- Optically isolated RS485 port
- Baud rate from 1200 to 19,200bps
- Modbus RTU protocol

- Battery-backed real-time clock @ 6ppm or 0.5s/day
- Can be set through front panel or via communications

System Integration

- Supported by our PecStar® iEMS and PMC Setup
- Easy integration into other Automation or SCADA systems via Modbus RTU protocol

Typical Application



Technical Specifications

Power Supply (L+, N-, GND)			
Standard	95-250VAC/DC, ±10%, 45-65Hz		
Burden	5W		
Digital Inputs (DI1 to DI18, DICOM)			
Туре	Dry contact, 24VDC internally wetted		
Sampling	1000Hz		
Debounce	1ms minimum		
Digital Outputs (DO1 to DO8)			
Туре	Form A mechanical relay		
Loading	5A @ 250VAC or 30VDC		
Analog Inputs (AI1, AI2)			
Туре	0-20mA / 4-20mA DC		
Accuracy	0.5%		
Overload	24mA		
Environmental conditions			
Operating temp	-25°C to +70°C		
Storage temp	-40°C to +85°C		
Humidity	5% to 95% non-condensing		
Atmospheric pressure	70 kPa to 106 kPa		
Mechanical Characteristics			
Installation	Standard DIN-Rail Mount		
Unit Dimensions	180x94.5x57.5mm		
IP Rating	52		
Shipping Weight	0.7kg		
Shipping Dimensions	222x136x100mm		



PMC-518D RTU **Remote Terminal Unit**

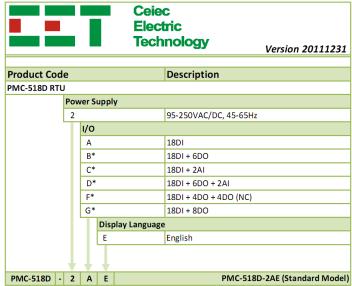
Standards of Compliance

Safaty Paguiraments			
Safety Requirements			
Insulation		IEC 60255-5-2000	
Dielectric test: 2kV @ 1 minute		120 00233 3 2000	
Insulation resistance: >100MΩ			
Impulse voltage: 5kV, 1.2/50µs			
impuise voitage. 3k	ic Compatibility		
Electromagnetic Compatibility CE EMC Directive 2004 / 108 / EC (EN 61326: 2006)			
Immunity Tests			
Electrostatic discha		IEC 61000-4-2:2001 Level III	
Radiated fields	-8-	IEC 61000-4-3:2008 (10 V/m)	
Fast transients		IEC 61000-4-4:2004 Level III	
Surges		IEC 61000-4-5:2005 Level III	
Conducted disturba	nces	IEC 61000-4-6:2006 Level III	
Magnetic Fields	nees	IEC 61000-4-8:2009 Level IV	
Oscillatory waves		IEC 61000-4-8.2009 Level III	
Radio Disturbances		CISPR 22:2006, Level B	
		·	
Emission Tests Limits and methods of			
measurement of electromagnetic disturbance characteristics of		EN 55011: 2009 (CISPR 11)	
industrial, scientific		EN 33011. 2003 (CISFN 11)	
l			
(ISM) radio-frequency equipment Limits and methods of			
measurement of radio disturbance		EN 55022: 2006+A1: 2007	
characteristics of information		(CISPR 22)	
technology equipme		(6.6. 1. 22)	
Limits for harmonic			
emissions for equip		EN 61000-3-2: 2006+A1: 2009	
current ≤16 A	e.ie wien racea	2.1 01000 0 2. 2000 7.12. 2000	
Limitation of voltage fluctuations			
and flicker in low-vo			
systems for equipm		EN 61000-3-3: 2006	
current ≤16 A			
Emission standard f	or residential.		
commercial and ligh	ŕ	EN 61000-6-3: 2007	
environments			
Electromagnetic Em	nission Tests for		
Measuring Relays and Protection		IEC 60255-25: 2000	
Equipment			
Mechanical Tests			
Vibration Test	Response	IEC 60255-21-1 Level I	
	Endurance	IEC 60255-21-1 Level I	
Shock Test	Response	IEC 60255-21-2 Level I	
	Endurance	IEC 60255-21-2 Level I	
Bump Test		IEC 60255-21-2 Level I	

Ceiec Electric Technology Inc.

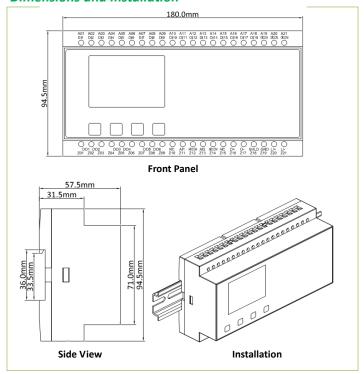
- 8/F, WestSide, Building 201, Terra Industrial & Tradepark A: Che Gong Miao, Shenzhen, Guangdong, P.R.China 518040
- T: +86.755.8341.5187
- F: +86.755.8341.0291
- E: sales.international@ceiec-electric.com
- W: www.ceiec-electric.com

Ordering Information



^{*} Additional charges apply

Dimensions and Installation



Your Local Representative



Revision Date: June 18, 2011